Hybrid signal converter For magnetic-inductive flow meters Model FLC-608

WIKA data sheet FL 20.05

Applications

- Water and wastewater
- Chemical industry
- Pulp and paper industry
- Leakage detection systems
- Applications without access to the power supply network

Special features

- Power supply via power supply network, battery, power supply network and battery or solar panel
- HART® protocol and module for pressure and temperature readout available



Hybrid signal converter, model FLC-608

Description

Versatile in application

The model FLC-608 hybrid signal converter is available in many versions and can also be used in remote applications that do not have access to the power supply network.

Data security

The integrated EEPROM memory ("electrically erasable programmable read-only memory") ensures high data security. Up to 200,000 data sets can be saved. With the supplied software, the model FLC-608 can communicate via IrCOM or Modbus RS-485 interface with a PC, laptop or mobile device to program the signal converter and to manage and download measured values. A multi-level password system guarantees data access for authorised users only.

Additional modules

With the available pressure and temperature readout modules and the optional HART® protocol, the signal converter for magnetic-inductive flow meters can be used to monitor the process parameters of flow, pressure and temperature. Recording the measured values in one instrument saves the cost of installation, programming and maintenance of further measuring instruments.



Instrument versions

Instrument version		Voltage supply	Case	Ingress protection per EN 60529
	Model FLC-608A	Mains-operated version with AC/DC 12 24 V input or AC 90 264 V input	Aluminium case	IP68
	Model FLC-608B	Battery-operated version, battery life: approx. 6 years, max. DN 600 with full-flow units	Aluminium case	IP68
	Model FLC-608R	Rechargeable battery-operated, with solar panel and AC/DC 12 24 V input, max. DN 600 with full-flow units	Aluminium case	IP68
Po-es	Model FLC-608P	Mains-operated version with AC/DC 12 24 V input	Polycarbo- nate case	IP54
	Model FLC-608I	Mains-operated version with AC/DC 12 24 V input or AC 90 264 V input, with internal battery buffer or rechargeable battery with solar panel	Stainless steel case	IP54

Specifications

Output signal	Model FLC-608A	Model FLC-608P	Model FLC-608B	Model FLC-608R	Model FLC-608I
Signal type					
Analogue output signal, 4 20 mA	√	√	√ Loop-powered	Only in rechargeable battery operation	√
Pulse output	√	\checkmark	√	\checkmark	\checkmark
HART® protocol	√	\checkmark			
Programmable digital output	√	√		Only in rechargeable battery operation	√
Digital output with active frequency 0 10 kHz	\checkmark	√		Only in rechargeable battery operation	√
Voltage supply					
AC 90 264 V	√				√
AC/DC 12 24 V	√	\checkmark			√
Battery			√		√
Rechargeable battery and solar panel				√	√
Communication					
IrCOM interface	√	√	√	√	√
MODBUS® RTU via RS-485 interface	√	√		Only in rechargeable battery operation	√
Approvel per OIML R49-1:2013, class 2	√				

Instrument construction	
Integration	
Compact version	Available for model FLC-608A, model FLC-608B and model FLC-608R
Separated version, max. cable length	 Max. 100 m for model FLC-608A, model FLC-608P and model FLC-608I Max. 30 m for model FLC-608B and model FLC-608R
LC display	
Size	50 x 25 mm, 128 x 64 pixels
Illumination	Yes
Flow totalisers	5 (2 positive, 2 negative, 1 net flow)
Additional modules	Pressure readout moduleTemperature readout module

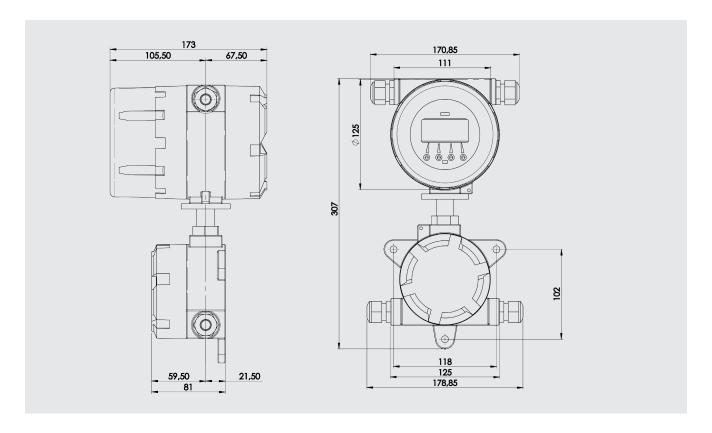
Software				
Software functions	 Commissioning Data printout Data export (CSV files) Firmware update Read the flow rate Read and write all non-versions Download the internal data 			
Programming	With the buttons on the instrument, with the IrCOM interface or with Modbus® RTU via RS-485 interface			
Selectable flow units	ml cl dl	■ dal ■ hl ■ m³	■ in³ ■ ft³ ■ gal	■ USgal ■ bbl ■ oz
Process data memory	4 MB flash memory with max. 200,000 data sets			
Alarms and status display	Status indication on the display, alarms are recorded in the data logger			

Software	
Possible alarms	 Excitation failure Empty-pipe alarm on the 4th electrode Temperature too high Pulse overlapped Measuring error
External test	Field test instrument available for verification of calibrations and for checking the electronics

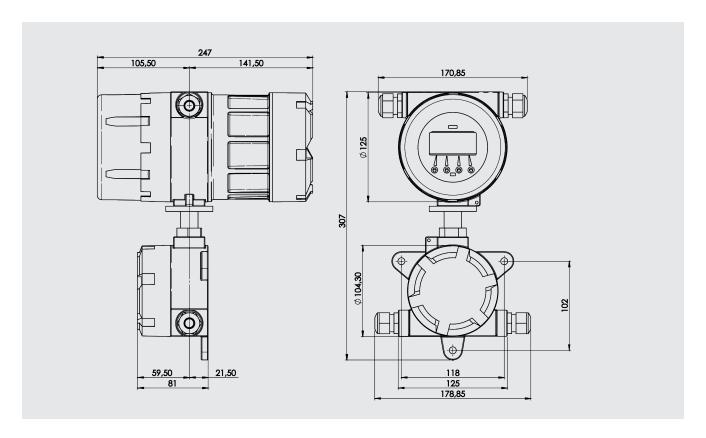
Operating conditions	
Temperature ranges	
Ambient	-20 +60 °C [-4+140 °F]
Medium	-25 +80 °C [-13 +176 °F]
Storage	-40+70 °C [-44 +158 °F]

Dimensions in mm

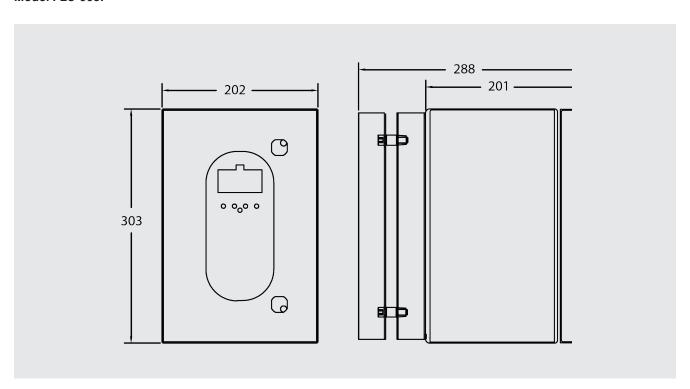
Model FLC-608A



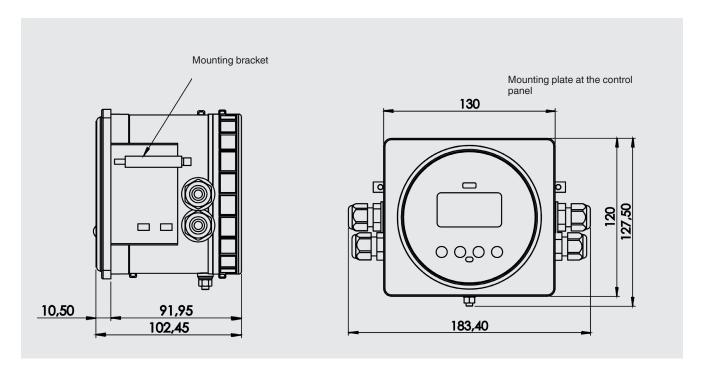
Model FLC-608B and model FLC-608R



Model FLC-608I



Model FLC-608P



Approvals

Logo	Description	Country
C€	EU declaration of conformity	European Union
~	EMC directive	
	EN 61326 emission (group 1, class B) and immunity (industrial application)	
	Low voltage directive	

Approvals and certificates, see website

© 07/2021 WIKA Alexander Wiegand SE & Co. KG, all rights reserved. The specifications given in this document represent the state of engineering at the time of publishing. We reserve the right to make modifications to the specifications and materials.



Page 6 of 6